

Three-phase Hybrid Inverter Introduction

Prepared by Kyle Zhang

Prod

PSC SOLAR UK

Deye 後業/1990-2021

Product Datasheet

Model	SUN-8K-SG04LP3	SUN-10K-SG04LP3	SUN-12K-SG04LP3
Battery Input Data			
Battery Type	Lead-acid or Li-lon		
Battery Voltage Range (V)	40~60V		
Max. Charging Current (A)	190A	210A	240A
Max. Discharging Current (A)	190A	210A	240A
Charging Curve	3 Stages / Equalization		
External Temperature Sensor	Yes		
Charging Strategy for Li-Ion Battery	Self-adaption to BMS		
PV String Input Data			
Max. DC Input Power (W)	10400W	13000W	15600W
PV Input Voltage (V)	550V (150V~800V)		
MPPT Range (V)	200V-650V		
Start-up Voltage (V)	160V		
PV Input Current (A)	13A+13A	26A+13A	26A+13A
No.of MPPT Trackers	2		
No.of Strings Per MPPT Tracker	1+1	2+1	2+1
AC Output Data			
Rated AC Output and UPS Power (W)	8000W	10000W	12000W
Max. AC Output Power (W)	8800W	11000W	13200W
Peak Power (off grid)	2 times of rated power, 10 S		
AC Output Rated Current (A)	12A	15A	18A
Max. AC Current (A)	18A	23A	27A
Max. Continuous AC Passthrough (A)		50A	
Output Frequency and Voltage	50/60Hz; 230/400Vac (Three phase)		
Grid Type	Three Phase		
Current Harmonic Distortion	THD<3% (Linear load<1.5%)		
Efficiency			
Max. Efficiency	97.60%		
Euro Efficiency	97.00%		
MPPT Efficiency	99.90%		

SUN 8/10/12K-SG



Product Datasheet

Deye 後業/1990-2021 』

Efficiency			
Max. Efficiency	97.60%		
Euro Efficiency	97.00%		
MPPT Efficiency	99.90%		
Protection			
PV Input Lightning Protection	Integrated		
Anti-islanding Protection	Integrated		
PV String Input Reverse Polarity Protection	Integrated		
Insulation Resistor Detection	Integrated		
Residual Current Monitoring Unit	Integrated		
Output Over Current Protection	Integrated		
Output Shorted Protection	Integrated		
Output Over Voltage Protection	Integrated		
Surge protection	DC Type II / AC Type II		
Certifications and Standards			
Grid Regulation	IEC61727, IEC62116, IEC60068, IEC61683, NRS 097-2-1		
Safety EMC / Standard	IEC62109-1/-2, IEC61000-6-1, IEC61000-6-3, IEC61000-3-11, IEC61000-3-12		
General Data			
Operating Temperature Range (°C)	-25~60°C, >45°C Derating		
Cooling	Smart cooling		
Noise (dB)	<45 dB		
Communication with BMS	RS485; CAN		
Weight (kg)	36.8		
Size (mm)	422W×658H×281D		
Protection Degree	IP65		
Installation Style	Wall-mounted		
Warranty	5 years		

SUN 8/10/12K-SG



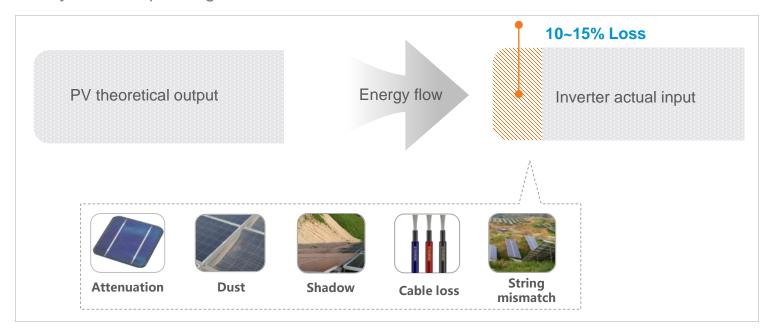
➤ SUN 8/10/12K-SG Advantages at a Glance

- ➤ A full range of products 8/10/12KW with output voltage of 230V/400Vac.
- More higher charging and discharging power of 240A &12000W for 12KW model.
- ➤ 48V low voltage battery, built-in transformer for electrical isolation more safer.
- Max. DC input current is 13A/string, the DC/AC ratio of 1.3.
- Independent Grid port, diesel generator port and backup load port, easy connection.
- > *Built-in DG control interface, and support DG charges the battery ensuing the system works within 7*24H.
- 2 kinds of AC couple method to update existing solar system to energy storage system.
- *Max. 16 units parallel operation without additional accessory.
- Fig. "Time of use" function, support 6 different time periods for charging and discharging battery.
- ➤ 4ms fast transfer from on-grid to off-grid mode, ensuing the traditional fixed frequency air conditioner works well
- Colorful touch screen and buttons, easy operation and maintenance.
- Smart load application, expanding application scenario
- > Grid peak-shaving function, improving self-consumption ratio of solar energy

^{*}Note: this function will be available in July 2021

DC/AC ratio up to 1.3, saving equipment investment


- Max. DC input current of 13A/string, compatible with different kinds PV modules
- Under some special conditions such as low irradiation, more solar panel connected will efficiently increase power generation.



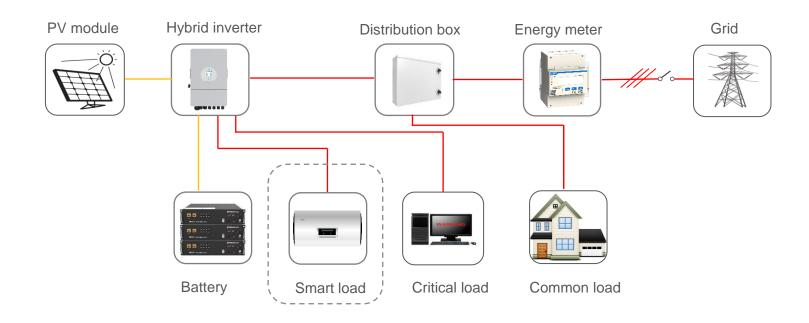
Independent Backup Load Port

Deye 後業/1990-2021

- Integrating independent grid port, diesel generator port and load port, more flexible and powerful.
- The diesel generator port also can be used as input or output port. As an input, it can connect microinverter or string inverter. When as a output, it can be used to power the load (Smart load)
- Built-in ON/OFF switch, easily cuts off output when emergency situation, more safe and reliable.



■ The diesel generator port can be used as a output port. When as output port, it can be used to power the load (smart load)

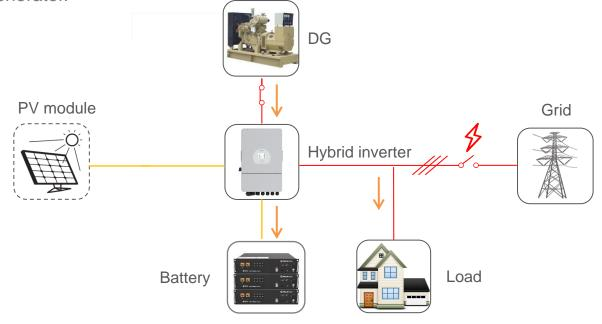




Deye 後業/1990-2021

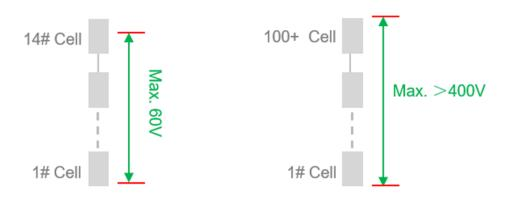
Supports diesel generator charges battery

When utility grid cuts off, the hybrid inverter is able to start DG to supply load and charge battery. Built-in dry contact signal, the hybrid inverter is able to start or turn off the diesel generator.



^{*}Note: this function will be available in July 2021

- Compared with high voltage of 300V/400V battery system, 48V battery is safer and more reliable. E.g., for 48V battery, normally it adopts 14pcs cells in series (NMC) only. With the built-in transformer, Deye hybrid inverter isolates the battery from the grid, which improve the battery safety.
- For rated voltage of 400V battery, it needs more than 100pcs cells in series. The cell voltage balance is huge challenge for the battery system. Also, the battery capacity can't be expanded easily since the cell balance issue.



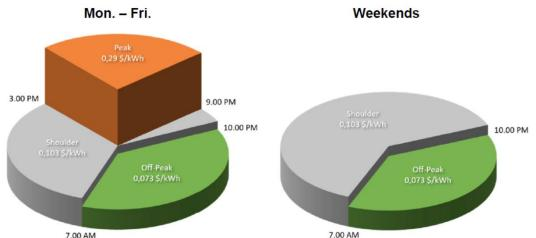
48V Low voltage battery

400V High voltage battery

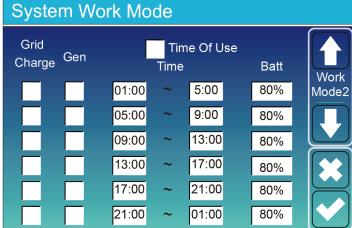
Time of Use

Deye 德業/1990-2021

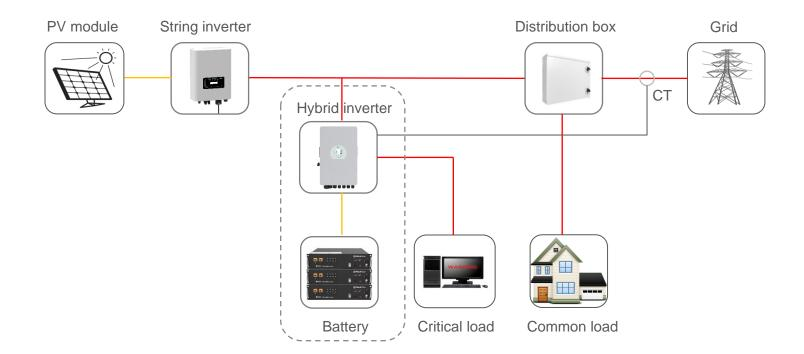
- "Time of use", time-dependent electricity tariffs, customers pay different prices for their energy consumption at different times of the day. Below figure shows typical time-of-use tariffs applied in Australia.
- For this situation, Deye hybrid inverter allows users to set time windows for charging and discharging the energy storage system. In this way, the behavior of the hybrid inverter can be adjusted in line with the time-dependent electricity tariffs, reducing electricity bills.



Time of use interface

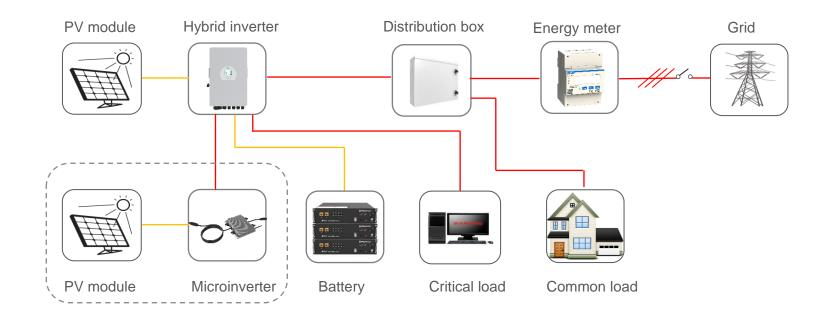


- Update the existing solar system to energy storage system, which is applicable to area with low FIT and high energy price, and the hybrid inverter working as battery charge controller in the system.
- In this mode, an external CT is needed to detect energy flow direction.



AC Couple Mode

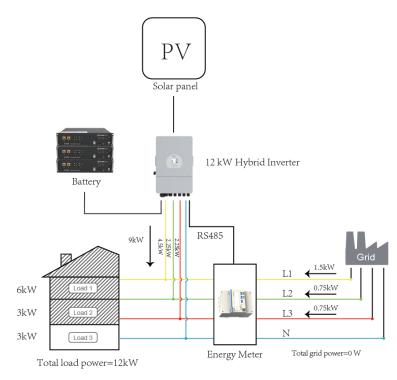
- **Deye** 後業/1990-2021
- Update the existing solar system to energy storage system. This solution is more flexible even during the grid is not present, the whole system is still able to run.
- System allows string inverter output energy to charge the battery or supply load.



100% Unbalanced Output

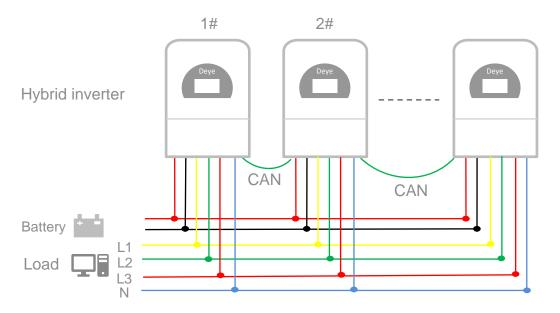
Deye 後業/1990-2021

- The series inverter supports unbalanced output.
- Each phase Max. output power is up to 50%Pn. E.g. for the 12KW hybrid inverter, the A phase Max. output power can reach to 6KW.



Support Max. Number of Parallel of 16pcs

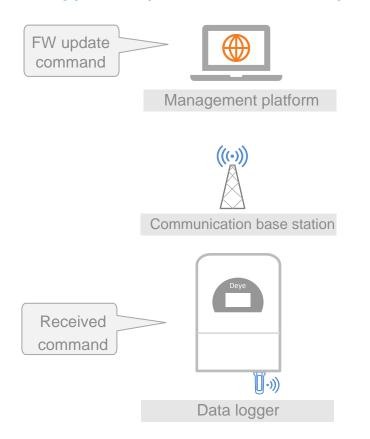
■ Three-phase system diagram



■ The above diagram only shows the load port connection method. The grid port connection method is same with load port connection method.

^{*}Note: Parallel function will be available in July 2021

Support set parameters and FW update remotely





Short time for FW update

 Remotely inverter parameter setting and software upgrade within 20 minutes



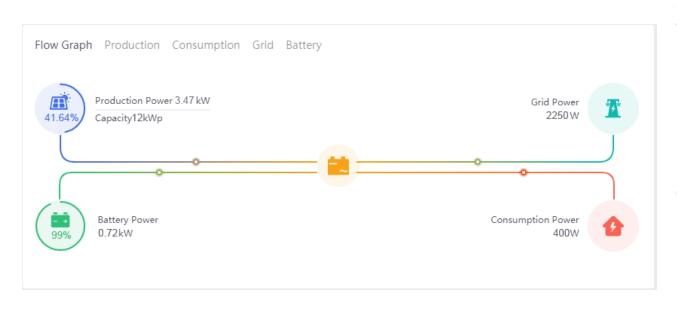
Save time, save cost

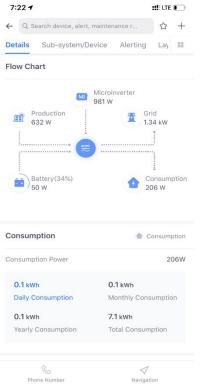
 Not need O&M engineer on site to check and operation

Remotely O&M

Deye 後業/1990-2021

- Check your solar station by your mobile phone and PC at any time and any where.
- For distributor and installer, they can find and fix problems before end user complaint





Remotely O&M

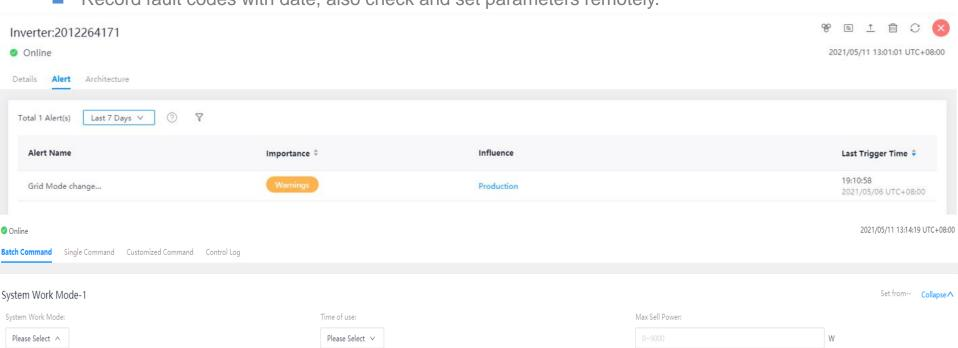
Energy Pattern:

Please Select ∧

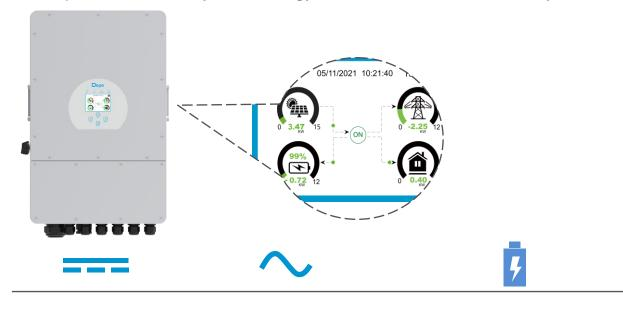
Deye * 1990-2021

Record fault codes with date, also check and set parameters remotely.

Zero export power:



- Local colorful touch LCD screen with buttons, more reassurance after seeing the data
- Graphic shows the system energy flow direction real-time, easy understand.



PV Status Grid Status Battery Status Load Status

■ Full series IP65 protection degree, sufficient heat dissipation, adapt to harsh environment, high reliability.



