



As a SME manufacture of solar controller, Sunway power using the most advanced MPPT technology to rise the efficiency of solar charging to the optimum level. This controller is for off-grid PV system to control the charging and discharging of the battery, especially suitable for street light system. The controller features a smart tracking algorithm inside that maximizes the energy from the solar PV module(s) and charge the battery. At the same time, the low voltage disconnect function (LVD) will prevent the battery from over discharging. Charging process has been optimized for long battery life and improved system performance.

#### **FEATURES**

12V/24V system auto detection

Peak conversion efficiency of 95%, high Tracking efficiency of 97%

Very fast sweeping of the entire I-V curve, several seconds tracking speed

Be suitable for Sealed, Gel and Li-Fe battery various kinds of batteries

Adopting temperature compensation and correcting the charging and discharging parameters automatically, improving the battery lifetime

With multi-functions of perfect protection.

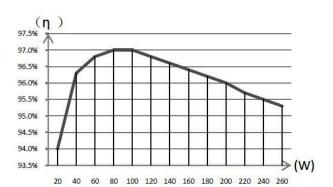
The metal housing case cooling

Utility power hybrid function (Optional)

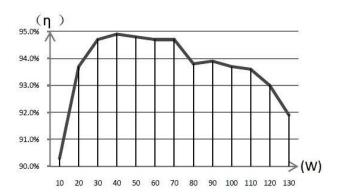




#### Voc of solar panel(36V) in 24V system

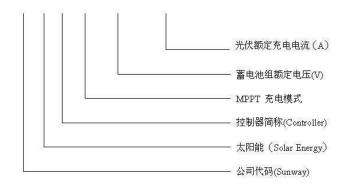


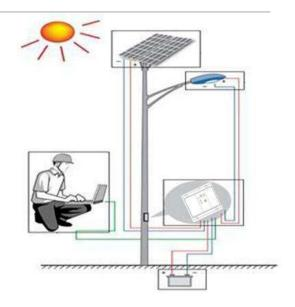
#### Voc of solar panel(17V)in 12V syste



#### MODEL

# $\underline{S} \underline{S} \underline{C} \underline{M} - \underline{XX} - \underline{XXA}$







system	Vmp	Vmp (suggestion)	Vmp
12V	15V	18V	25V
24V	30V	36V	45V



system	Over-discharge	Over-discharge recovery	floating	Over-charge	)ver-charge recovery
12V	10.5 V	12.0 V	14.0 V	13.5 V	15.0 V
24V	20.0 V	24.0 V	28.0 V	27.0 V	30.0 V



output functions	
Each line rated current	5A
Each line rated power (12V/24V)	60W / 100W
MODE: lighting	Lighting on/off
MODE: lighting+ city-electric supply switch	Lighting on/off
MODE: home	Output constantly
MODE: home+ city-electric supply switch	Output constantly

performance	
Voc of solar Max. [V]	≤48
Battery condition Rated charging current [A]	>9V (12V system) ; >18V (24V system) 5 10 15 20
Self-consumption [mA]	≤20
Charging efficiency	≥95%
Temperature-compensation coefficient	-35mV/°C (25°C ref.)
cooling	Casing cooling
Ambient temp. range	-30°C to +55°C
Humidity range	10% - 90% (NC)
Protection class	IP55
Altitude work [m]	≤2000
Net weight [kg]	0.6





As a SME manufacture of solar controller, Sunway power using the MPPT technology to rise the efficiency of solar charging to the optimum level. The controller features a smart tracking algorithm inside that maximizes the energy from the solar PV module(s) and charge the battery. At the same time, the low voltage disconnect function (LVD) will prevent the battery from over discharging. MPPT Maximum Power Point Tracking technology increases the efficiency of your PV system and charges your battery much faster than a regular controller.

#### **Product**

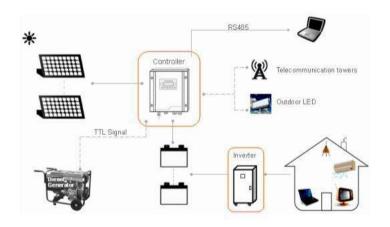


30-40A

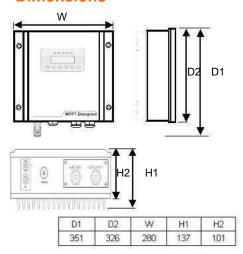


50A-120A

#### **Application Topology**



#### **Dimensions**



#### **Features**

MPPT technology increases the efficiency of your PV system

Modular Central Unit (MCU) control

12/24/36/48V selectable and auto recognition

Be suitable for Lead-Acid, GEL, AGM and Li-Fe various kinds of batteries

Users can to modify the system parameters by setting keys

Standard RS485 data transfer function

TTL Control Signal is offered, suitable for PV&Diesel generator hybrid system(optional)

Temperature compensation function (optional)

Utility power backup function (optional)

#### **Protection Functions**

Battery over-charge/discharge protection

Over-current disconnect function

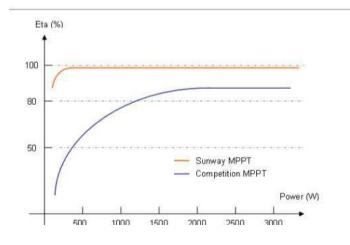
Over-loading disconnect function

Over-temperature protection

Short circuit disconnect function

Reverse polarity protection

anti-reverse charging on night



# Data Transfer Accessories GPRS



#### **System Capability**

Model type	SSCM- 12V / 24V / 36V / 48V			
Max. PV input power [W]	1440 / 2880 / 4320 / 5760 (12/24/36/48V system)			
Rated charging current [A]	30 / 40 / 50 / 60 /80/100/120			
Min. input voltage (Vmp) [V]	15 / 28 / 43 / 58 (12/24/36/48V system)			
Max. input voltage (Vmp) [V]	18 / 36 / 54 / 72 (12/24/36/48V system)			
Max. PV input voltage (Voc) [V]	150			
Float charge (be adjustable) [V]	14 / 28 / 42 / 56 (12/24/36/48V system)			
Boost charge [V]	10 / 20 / 30 / 40 (12/24/36/48V system)			
Deep discharge protection (be adjustable) [V] Load disconnect	10.5 / 21 / 31.5 / 42 (12/24/36/48V system)			
Reconnect level (be adjustable) [V] With 10s delay	12 / 24 / 36 / 48 (12/24/36/48V system)			
Over-voltage protection (be adjustable) [V]	45 / 20 / 45 / 60 (42/24/26/49) / evetem)			
Cut-off charging 10s delay (be adjustable)	15 / 30 / 45 / 60 (12/24/36/48V system)			
Reconnect charging [V] With 10minutes delay (be adjustable)	13.5 / 27 / 40.5 / 54 (12/24/36/48V system)			

#### Performance

Consumption at standby [mA]	<30
Conversion Efficiency	Up to 98%
Peak of conversion efficiency	99%
Гороlоду	Inductor
Ambient Temperature	-40°C to +50°C (exceed 50°C with derating)
Ambient Humidity	0%~98% Non-condensing
Cooling Method	Natural Convection
Temperature compensation	-4mV/K(2V cell)
Altitude [m]	< 2000 (without power derating)

#### **General Data**

LCD Display	LCD (16X2characters,green backlight)
Display Language	English
Data communication (option)	RS485
Grounding	Negative
Ingress Protection Class	IP65
Dimensions (W*D*H) [mm]	280 *351 *137
Net weight [kg]	5.5

#### PWM HOME TYPE





As a SME manufacture of solar controller, Sunway power using the advanced technology to rise the efficiency of solar charging to the optimum level. The controller features a smart tracking algorithm inside that maximizes the energy from the solar PV module(s) and charge the battery. At the same time, the low voltage disconnect function (LVD) will prevent the battery from over discharging. Charging process been optimized for long battery life and improved system performance. Meanwhile, the comprehensive self-diagnostics and electronic protection functions can prevent damage from installation or system faults.

#### **FEATURES**

12V/24V/36V/48V auto detect

Be suitable for Sealed, Gel and Li-Fe battery various kinds of batteries

With multi-functions of protection.

Charging circuit and MCU Control circuit isolate completely

Adopt wide range of new switching power chip, it also can optimize to maximize the use efficiency and reduce battery consumption

The controller is equipped with an internal resettable fuse and varistor allows the controller to better cope with overvoltage caused by a variety of external environment and the flow through the emergency situations

User can to modify the system parameters setting by keys Standard RS485 data communication function(optional)



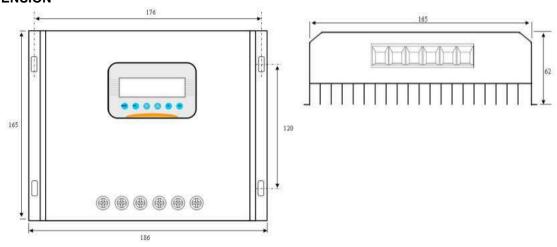








#### **DIMENSION**



#### **TECH-DATA**

System Capability								
Model type	SSCP-12243648-XXA-HA							
Solar panels Vmp range [V] (suggest value)	1518 3036 4554 6072							
Solar panels Voc Max. [V] (suggest value)	24V	48V	72V	100V				
Input vol. of solar panels Max.	150V							
Rated charging current [A]	20 30 40	50 60						
Rated battery bank voltage [V]	12V/24V/36V/4	8V Auto detect						
Performance								
Consumption at standby [mA]		<3						
Consumption at night [mA]		<1						
Efficiency of charging		>95						
Peak of charging Efficiency								
Topology	Transformerless							
Operating Temperature Range	-25°C to +60°C (45°C to 60°C with derating)  Natural Convection							
Cooling Method								
Ambient Humidity	0%~98% Non-condensing							
Altitude [m]	Up to 2000 (without power derating)							
General Data								
Terminal	Universal series							
LCD Display	LCD (16X2characters, green backlight)							
Display Language	English							
Data communication (option)	RS485							
Ingress Protection Class	IP20 (indoor) Wall							
Mounting	mounting type							
Dimensions (W*D*H) [mm]	186 *165 *62							
Net weight [kg]	1.5							



# **ADVANCE SERIES** HOME APPLICATION TYPE

#### PERFORMANCE FEATURES

Accomodate 2 strings input of solar module arrays

Digital and module structure designed

LCD equipped to show parameters of system running status

High efficiency with by PWM charge mode

Multi protections as anti-reverse connection, no charging reversely on night. And over-charge, limited charging current &voltage protections for battery

With system abnormal status alarm function

Users can to modify the system parameters by setting keys

Equipped with data communication function (optional)

Be able to offer DC power supply (optional)

Day and night double processing mode

Intelligent cooling system inset















### **TECHNOLOGY PARAMETERS**

System Capability						
Model	SSCP-48V	SSCP-96V	SSCP-120V	SSCP-216V	SSCP-240V	
PV modules Vmp [V]	60-72	120-144	150-180	270-324	300-360	
Module arrays input [array]	2 (standard) ; 3	3/4(optional)				
Rated charging current [A]	30 50	30 50 60 75 85				
Rated battery bank voltage [V]	48 96	120 216 240				
Performance						
Consumption at standby [mA]			<50			
Consumption at night [mA]			<15			
Topology		Т	ransformerless			
Operating Temperature Range		-25°C to +60°C	(45°C to 60°C w	vith derating)		
Cooling Method		Convection	with double cod	oling fans		
Ambient Humidity		0%∼9	8% Non-conder	sing		
Altitude [m]		Up to 2000	(without power	derating)		
General Data						
Terminal		Uni	iversal UK serie	S		
LCD Display		LCD (16X2ch	naracters, greer	n backlight)		
Display Language			English			
Data communication			RS232			
Ingress Protection Class			IP20 (indoor)			
Noise [dBA]	<30					
Mounting	Wall mounting type					
Dimensions (W*D*H) [mm]	380 *355 *150					
Net weight [kg]	8.5					
Standard Warranty [year]	3 (standard) / 5(optional)					
		•				



# **EXCELLENT SERIES**

#### PERFORMANCE FEATURES

Accomodate 2 strings input of solar module arrays

IGBT module structure designed

LCD equipped to show parameters of system running status

High efficiency with by PWM charge mode

Multi protections as anti-reverse connection, no charging reversely on night. And over-charge, limited charging current &voltage protections for battery

With system abnormal status alarm function

Users can to modify the system parameters by setting keys

Equipped with RS485 data communication function (optional)

TTL Control Signal is offered, suitable for solar-genset hybrid system(optional)

Be able to offer DC power supply (optional)

Day and night double processing mode

Wall mounting installation type

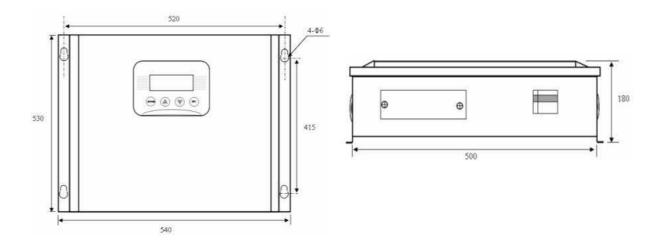












## **TECHNOLOGY PARAMETERS**

System Capability									
Model	SSCP-48V	SSCP-96V	SSCP-120V	SSCP-240V	SSCP-360V	SSCP-380V			
PV modules Vmp [V]	60-72	120-144	150-180	300-360	450-540	480-576			
Module arrays input [array]	2 (standard)	2 (standard) 3/4(optional)							
Rated charging current [A]	50 60 7	50 60 75 85 100							
Rated battery bank voltage [V]	240 360 3	380 480 540							
Performance									
Consumption at standby [mA]				35					
Consumption at night [mA]			<	15					
Topology			Transfo	rmerless					
Operating Temperature Range		-25°C	to +60°C (45°C	to 60°C with de	rating)				
Cooling Method		Co	onvection with d	ouble cooling fa	ins				
Ambient Humidity			0%∼98% No	n-condensing					
Altitude [m]		Ul	p to 2000 (witho	ut power deratir	ng)				
General Data									
Terminal			Universal	KE series					
LCD Display Display Language Data		LCD	•	rs,green back glish	light)				
communication Ingress			RS4	485					
Protection Class			IP20 (i	indoor)					
Noise [dBA]		<30							
Mounting		Wall mounting type							
Dimensions (W*D*H) [mm]	540 *530 *180								
Net weight [kg]	15								
Standard Warranty [year]			3 (standard)	/ 5(optional)					

# CONTROL CABINET PV STATION TYPE



#### PERFORMANCE FEATURES

Accomodate 2 strings input of solar module arrays IGBT module structure designed

LCD equipped to show parameters of system running status

High efficiency with by PWM charge mode

Multi protections as anti-reverse connection, no charging reversely on night. And over-charge, limited charging current &voltage protections for battery

With system abnormal status alarm function

Users can to modify the system parameters by setting keys

Equipped with RS485 data communication function (optional)

TTL Control Signal is offered, suitable for solar-genset hybrid system(optional)

Be able to offer DC power supply (optional)

Day and night double processing mode











#### **TECHNOLOGY PARAMETERS**

System Capability								
Model	SSCP-240V	SSCP-360V	SSCP-380V	SSCP-480V	SSCP-540V			
PV modules Vmp [V]	300-360	450-540	480-576	600-720	675-810			
Module arrays input [array]	2 (standard) 3	2 (standard) 3/4(optional)						
Rated charging current [A]	100 125	100 125 150 175						
Rated battery bank voltage [V]	240 360	240 360 380 480 <sub>540</sub>						
Performance								
Consumption at standby [mA]			<40					
Consumption at night [mA]			<20					
Topology		Т	ransformerless					
Operating Temperature Range		-25°C to +60°C	(45°C to 60°C w	ith de-rating)				
Cooling Method		Convection with double cooling fans						
Ambient Humidity		0%∼9	8% Non-conden	sing				
Altitude [m]		Up to 2000	(without power of	de-rating)				
General Data								
Terminal		Un	iversal KE series	3				
LCD Display		LCD (16X2ch	naracters, greer	n backlight)				
Display Language			English					
Data communication			RS485					
Ingress Protection Class		IP20 (indoor)						
Noise [dBA]		<30						
Dimensions (W*D*H) [mm]		620 *480 *1200						
Net weight [kg]		70						
Standard Warranty [year]		3 (standard) / 5(optional)						